



Lower Heath CE Primary calculation policy, LOWER KS2



KEY STAGE 2

In Years 3 and 4, children develop the basis of written methods by building their skills alongside a deep understanding of place value. They should use known addition/subtraction and multiplication/division facts to calculate efficiently and accurately, rather than relying on counting. Children use place value equipment to support their understanding, but not as a substitute for thinking.

Key language: partition, place value, tens, hundreds, thousands, column method, whole, part, equal groups, sharing, grouping, bar model

Addition and subtraction: In Year 3 especially, the column methods are built up gradually. Children will develop their understanding of how each stage of the calculation, including any exchanges, relates to place value. The example calculations chosen to introduce the stages of each method may often be more suited to a mental method. However, the examples and the progression of the steps have been chosen to help children develop their fluency in the process, alongside a deep understanding of the concepts and the numbers involved, so that they can apply these skills accurately and efficiently to later calculations. The class should be encouraged to compare mental and written methods for specific calculations, and children should be encouraged at every stage to make choices about which methods to apply.

In Year 4, the steps are shown without such fine detail, although children should continue to build their understanding with a secure basis in place value. In subtraction, children will need to develop their understanding of exchange as they may need to exchange across one or two columns. By the end of Year 4, children should have developed fluency in column methods alongside a deep understanding, which will allow them to progress confidently in upper Key Stage 2.

Multiplication and division: Children build a solid grounding in times-tables, understanding the multiplication and division facts in tandem. As such, they should be as confident knowing that 35 divided by 7 is 5 as knowing that 5 times 7 is 35. Children develop key skills to support multiplication methods: unitising, commutativity, and how to use partitioning effectively. Unitising allows children to use known facts to multiply and divide multiples of 10 and 100 efficiently. Commutativity gives children flexibility in applying known facts to calculations and problem solving. An understanding of partitioning allows children to extend their skills to multiplying and dividing 2- and 3-digit numbers by a single digit.

Children develop column methods to support multiplications in these cases.

For successful division, children will need to make choices about how to partition. For example, to divide 423 by 3, it is effective to partition 423 into 300, 120 and 3, as these can be divided by 3 using known facts.

Children will also need to understand the concept of remainder, in terms of a given calculation and in terms of the context of the problem. **Fractions:** Children develop the key concept of equivalent fractions, and link this with multiplying and dividing the numerators and denominators, as well as exploring the visual concept through fractions of shapes. Children learn how to find a fraction of an amount, and develop this with the aid of a bar model and other representations alongside.

in Year 3, children develop an understanding of how to add and subtract fractions with the same denominator and find complements to the whole. This is developed alongside an understanding of fractions as numbers, including fractions greater than 1. In Year 4, children begin to work with fractions greater than 1.

Decimals are introduced, as tenths in Year 3 and then as hundredths in Year 4. Children develop an understanding of decimals in terms of the relationship with fractions, with dividing by 10 and 100, and also with place value.

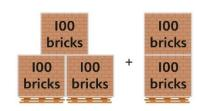


		Year 3	
	Concrete	Pictorial	Abstract
Year 3 Addition			
Understanding 100s	Understand the cardinality of 100, and the link with 10 tens. Use cubes to place into groups of 10 tens.	Unitise 100 and count in steps of 100.	Represent steps of 100 on a number line and a number track and count up to 1,000 and back to 0.
Understanding place value to 1,000	Unitise 100s, 10s and 1s to build 3-digit numbers.	Use equipment to represent numbers to 1,000. 200 240 241 Use a place value grid to support the structure of numbers to 1,000. Place value counters are used alongside other equipment. Children should understand how each counter represents a different unitised amount.	Represent the parts of numbers to 1,000 using a part-whole model. $215 = 200 + 10 + 5$ Recognise numbers to 1,000 represented on a number line, including those between intervals.



Adding 100s

Use known facts and unitising to add multiples of 100.



$$3+2=5$$

 $3 \text{ hundreds} + 2 \text{ hundreds} = 5 \text{ hundreds}$
 $300+200=500$

Use known facts and unitising to add multiples of 100.



$$3 + 4 = 7$$

3 hundreds + 4 hundreds = 7 hundreds
 $300 + 400 = 700$

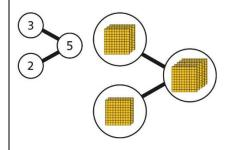
Use number bonds to add the Is.

5 + 4 = 9

Use known facts and unitising to add multiples of 100.

Represent the addition on a number line.

Use a part-whole model to support unitising.



$$3 + 2 = 5$$

 $300 + 200 = 500$

3-digit number + 1s, no exchange or bridging

Use number bonds to add the 1s.



$$214 + 4 = ?$$

Now there are 4 + 4 ones in total. 4 + 4 = 8

$$214 + 4 = 218$$

Use number bonds to add the 1s.

Н	Т	0
		00000
2	4	9

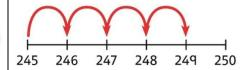
$$245 + 4$$

 $5 + 4 = 9$

$$245 + 4 = 249$$

Understand the link with counting on.

$$245 + 4$$



Use number bonds to add the 1s and understand that this is more efficient and less prone to error.

$$245 + 4 = ?$$

I will add the 1s. 5 + 4 = 9So. 245 + 4 = 249

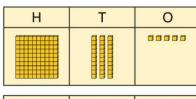


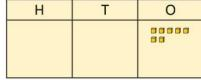
3-digit number + 1s with exchange

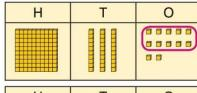
Understand that when the 1s sum to 10 or more, this requires an exchange of 10 ones for 1 ten.

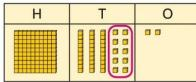
Children should explore this using unitised objects or physical apparatus.

Exchange 10 ones for 1 ten where needed. Use a place value grid to support the understanding.





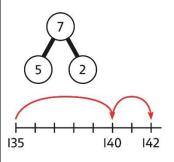




Н	Т	0
		66

$$135 + 7 = 142$$

Understand how to bridge by partitioning to the 1s to make the next 10.



$$135 + 7 = ?$$

 $135 + 5 + 2 = 142$

Ensure that children understand how to add 1s bridging a 100.

$$198 + 5 = ?$$

$$198 + 2 + 3 = 203$$



3-digit number + 10s, no exchange

Calculate mentally by forming the number bond for the 10s.

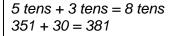




234 + 50There are 3 tens and 5 tens altogether. 3 + 5 = 8In total there are 8 tens. 234 + 50 = 284 Calculate mentally by forming the number bond for the 10s.

$$351 + 30 = ?$$





Calculate mentally by forming the number bond for the 10s.

$$753 + 40$$


I know that 5 + 4 = 9

So,
$$50 + 40 = 90$$

 $753 + 40 = 793$

3-digit number + 10s, with exchange

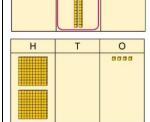
Understand the exchange of 10 tens for 1 hundred.





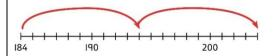
Add by exchanging 10 tens for 1 hundred.

$$184 + 20 = ?$$



$$184 + 20 = 204$$

Understand how the addition relates to counting on in 10s across 100.



I can count in 10s ... 194 ... 204 184 + 20 = 204

Use number bonds within 20 to support efficient mental calculations.

385 + 50There are 8 tens and 5 tens. That is 13 tens. 385 + 50 = 300 + 130 + 5385 + 50 = 435



3-digit number + 2-digit number	Use place value equipment to make and combine groups to model addition.	Use a place value grid to organise thinking and adding of 1s, then 10s.	Use the vertical column method to represent the addition. Children must understand how this relates to place value at each stage of the calculation.
3-digit number + 2-digit number, exchange required	Use place value equipment to model addition and understand where exchange is required. Use place value counters to represent 154 + 72. Use this to decide if any exchange is required.	Represent the required exchange on a place value grid using equipment. 275 + 16 = ?	Use a column method with exchange. Children must understand how the method relates to place value at each stage of the calculation. H T O 2 7 5 + 1 6
	There are 5 tens and 7 tens. That is 12 tens so I will exchange.	H T O H	$ \frac{H \ T \ O}{2 \ 7 \ 5} + \frac{H \ T \ O}{2 \ 7 \ 5} + \frac{H \ T \ O}{2 \ 7 \ 5} + \frac{I \ 6}{2 \ 9 \ I} $ $ 275 + 16 = 291 $



3-digit number + 3-digit number, no

exchange

Use place value equipment to make a representation of a calculation. This may or may not be structured in a place value grid.

326 + 541 is represented as:

Н	T	0	
		0000	3 2 6
		m .	5 4 1

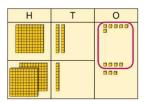
Represent the place value grid with equipment to model the stages of column addition.

Use a column method to solve efficiently, using known bonds. Children must understand how this relates to place value at every stage of the calculation.

3-digit number + 3-digit number, exchange

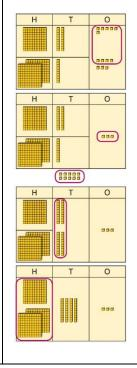
required

Use place value equipment to enact the exchange required.



There are 13 ones.
I will exchange 10 ones for 1 ten.

Model the stages of column addition using place value equipment on a place value grid.



Use column addition, ensuring understanding of place value at every stage of the calculation.

$$126 + 217 = 343$$

Note: Children should also study examples where exchange is required in more than one column, for example 185 + 318 = ?



Representing addition problems, and selecting appropriate methods	Encourage children to use their own drawings and choices of place value equipment to represent problems with one or more steps. These representations will help them to select appropriate methods.	Children understand and create bar models to represent addition problems. 275 + 99 = ? 374 275 qq 275 + 99 = 374	Use representations to support choices of appropriate methods. 1 will add 100, then subtract 1 to find the solution. 128 + 105 + 83 = ? I need to add three numbers. 128 + 105 = 233
Year 3 Subtraction			
Subtracting 100s	Use known facts and unitising to subtract multiples of 100. 100 bricks 100 bricks 100 bricks 5-2=3 500-200=300	Use known facts and unitising to subtract multiples of 100. $4-2=2$ $400-200=200$	Understand the link with counting back in 100s. In the link with counting back in 100s.



3-digit number – 1s, no exchange

Use number bonds to subtract the 1s.



$$214 - 3 = ?$$



$$4 - 3 = 1$$

214 - 3 = 211

3-digit number
- 1s, exchange
or bridging
required

Understand why an exchange is necessary by exploring why 1 ten must be exchanged.

Use place value equipment.

Use number bonds to subtract the 1s.

Н	Т	0
3	1	q

$$319 - 4 = ?$$

Н	Т	0
		ZZZZ
3	1	9

Represent the required exchange on a

$$151 - 6 = ?$$

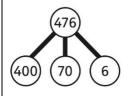
place value grid.

	П	1	0
			•
Ì	Н	Т	0
	11	1	0
			Z Z Z Z Z Z

Understand the link with counting back using a number line.

Use known number bonds to calculate mentally.

$$476 - 4 = ?$$



Calculate mentally by using known bonds.

$$151 - 6 = ?$$



3-digit number – 10s, no exchange

Subtract the 10s using known bonds.

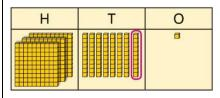


$$381 - 10 = ?$$

8 tens with 1 removed is 7 tens.

$$381 - 10 = 371$$

Subtract the 10s using known bonds.



Use known bonds to subtract the 10s mentally.

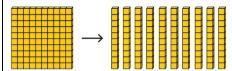
$$372 - 50 = ?$$

$$70 - 50 = 20$$

So,
$$372 - 50 = 322$$

3-digit number – 10s, exchange or bridging required

Use equipment to understand the exchange of 1 hundred for 10 tens.

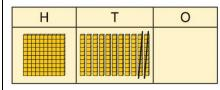


Represent the exchange on a place value grid using equipment.

$$210 - 20 = ?$$

Н	T	0

I need to exchange 1 hundred for 10 tens, to help subtract 2 tens.

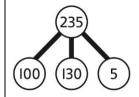


$$210 - 20 = 190$$

Understand the link with counting back on a number line.

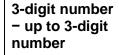
Use flexible partitioning to support the calculation.

$$235 - 60 = ?$$

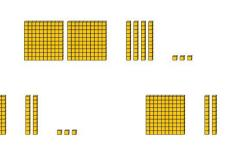


$$235 = 100 + 130 + 5$$
$$235 - 60 = 100 + 70 + 5$$
$$= 175$$

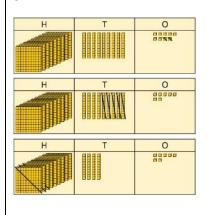




Use place value equipment to explore the effect of splitting a whole into two parts, and understand the link with taking away.



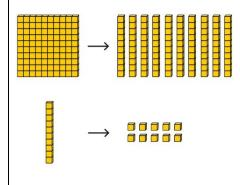
Represent the calculation on a place value grid.



Use column subtraction to calculate accurately and efficiently.

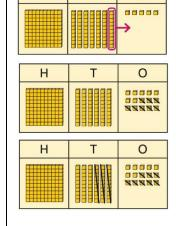
3-digit number - up to 3-digit number, exchange required

Use equipment to enact the exchange of 1 hundred for 10 tens, and 1 ten for 10 ones.



Model the required exchange on a place value grid.

0



Use column subtraction to work accurately and efficiently.

$$175 - 38 = 137$$

If the subtraction is a 3-digit number subtract a 2-digit number, children should understand how the recording relates to the place value, and so how to line up the digits correctly.

Children should also understand how to exchange in calculations where there is a zero in the 10s column.





Representing subtraction problems		Use bar models to represent subtractions. 'Find the difference' is represented as two bars for comparison. Team A 454 Team B 128 ? Bar models can also be used to show that a part must be taken away from the whole.	Children use alternative representations to check calculations and choose efficient methods. Children use inverse operations to check additions and subtractions. The part-whole model supports understanding. I have completed this subtraction. 525 - 270 = 255 I will check using addition.
Year 3 Multiplication			
Understanding equal grouping and repeated addition	Children continue to build understanding of equal groups and the relationship with repeated addition. They recognise both examples and non-examples using objects.	Children recognise that arrays demonstrate commutativity. This is 3 groups of 4. This is 4 groups of 3.	Children understand the link between repeated addition and multiplication. $ \begin{array}{cccccccccccccccccccccccccccccccccc$

Lower Heath CE Primary School Calculation policy

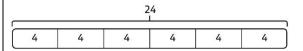


Children recognise that arrays can be used
to model commutative multiplications.



I can see 3 groups of 8. I can see 8 groups of 3.

A bar model may represent multiplications as equal groups.



 $6 \times 4 = 24$

Using commutativity to support understanding of the timestables

Understand how to use times-tables facts flexibly.






There are 6 groups of 4 pens. There are 4 groups of 6 bread rolls.

I can use $6 \times 4 = 24$ to work out both totals.

Understand how times-table facts relate to commutativity.



 $6 \times 4 = 24$ $4 \times 6 = 24$ Understand how times-table facts relate to commutativity.

I need to work out 4 groups of 7.

I know that $7 \times 4 = 28$

so, I know that

4 groups of 7 = 28 and 7 groups of 4 = 28.



Understanding and using ×3, x2, x4 and x8 tables.

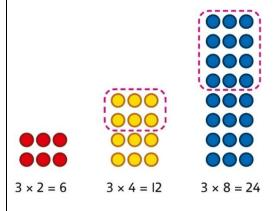
Children learn the times-tables as 'groups of', but apply their knowledge of commutativity.



I can use the x3 table to work out how many keys.

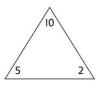
I can also use the x3 table to work out how many batteries.

Children understand how the x2, x4 and x8 tables are related through repeated doubling.



Understand how unitising 10s supports

Children understand the relationship between related multiplication and division facts in known times-tables.





 $2 \times 5 = 10$ $5 \times 2 = 10$ $10 \div 5 = 2$ $10 \div 2 = 5$

Using known facts to multiply 10s. for example 3×40

Explore the relationship between known times-tables and multiples of 10 using place value equipment.

Make 4 groups of 3 ones.

Make 4 groups of 3 tens.

What is the same?

What is different?



















multiplying by multiples of 10.









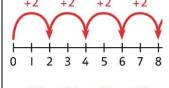


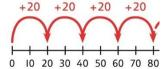
4 groups of 2 ones is 8 ones. 4 groups of 2 tens is 8 tens.

$$4 \times 2 = 8$$

 $4 \times 20 = 80$

Understand how to use known times-tables to multiply multiples of 10.





$$4 \times 2 = 8$$

 $4 \times 20 = 80$



Multiplying a 2-digit number by a 1-digit number Understand how to link partitioning a 2-digit number with multiplying.

Each person has 23 flowers.

Each person has 2 tens and 3 ones.



There are 3 groups of 2 tens.

There are 3 groups of 3 ones.

Use place value equipment to model the multiplication context.

	Т	0
		000
A		666
1		000

There are 3 groups of 3 ones.

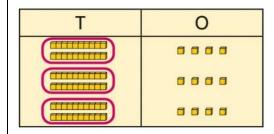
There are 3 groups of 2 tens.

Use place value to support how partitioning is linked with multiplying by a 2-digit number.

$$3 \times 24 = ?$$

Т	0

$$3 \times 4 = 12$$



$$3 \times 20 = 60$$

$$60 + 12 = 72$$

$$3 \times 24 = 72$$

Use addition to complete multiplications of 2-digit numbers by a 1-digit number.

$$4 \times 13 = ?$$

$$4 \times 3 = 12$$

$$4 \times 10 = 40$$

$$12 + 40 = 52$$

$$4 \times 13 = 52$$

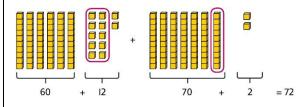


Multiplying a 2-digit number by a 1-digit number, expanded column method Use place value equipment to model how 10 ones are exchanged for a 10 in some multiplications.

$$3 \times 24 = ?$$

$$3 \times 20 = 60$$

 $3 \times 4 = 12$

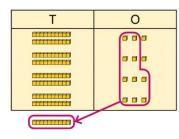


$$3 \times 24 = 60 + 12$$

 $3 \times 24 = 70 + 2$
 $3 \times 24 = 72$

Understand that multiplications may require an exchange of 1s for 10s, and also 10s for 100s.

$$4 \times 23 = ?$$



Т	0
	6.0

$$4 \times 23 = 92$$

Т	0
10 10	000
10 10	000
10 10	000
10 10	000
10 10	000

$$5 \times 23 = ?$$

 $5 \times 3 = 15$
 $5 \times 20 = 100$
 $5 \times 23 = 115$

Children may write calculations in expanded column form, but must understand the link with place value and exchange.

Children are encouraged to write the expanded parts of the calculation separately.

Т	0	
	00000	
	00000	
	00000	
	00000	
a	00000	
	0000	

$$5 \times 28 = ?$$



	T		
Division			
Division Using timestables knowledge to divide	Use knowledge of known times-tables to calculate divisions. 24 divided into groups of 8. There are 3 groups of 8.	Use knowledge of known times-tables to calculate divisions.	Use knowledge of known times-tables to calculate divisions. I need to work out 30 shared between 5. I know that $6 \times 5 = 30$ so I know that $30 \div 5 = 6$. A bar model may represent the relationship between sharing and grouping. $ \begin{array}{c ccccccccccccccccccccccccccccccccccc$
		48 divided into groups of 4. There are 12 groups. $4 \times 12 = 48$ $48 \div 4 = 12$	addition. -8 -8 -8 -8 -8 0 8 16 24 24 ÷ 8 = 3 -8 -8 16 24 24 ÷ 8 = 3 32 ÷ 8 = 4



Understanding	Use equipment to understand that a	Use images to explain remainders.	Understand that the remainder is what
remainders	remainder occurs when a set of objects		cannot be shared equally from a set.
	cannot be divided equally any further.	00000	22 ÷ 5 = ?
		••••	22 - 3 - :
		••••	$3 \times 5 = 15$
	There are 13 sticks in total.	$22 \div 5 = 4$ remainder 2	$4 \times 5 = 20$ $5 \times 5 = 25 \dots$ this is larger than 22
	There are 3 groups of 4, with 1 remainder.		So, $22 \div 5 = 4$ remainder 2
Using known facts to divide	Use place value equipment to understand how to divide by unitising.	Divide multiples of 10 by unitising.	Divide multiples of 10 by a single digit using known times-tables.
multiples of 10	Make 6 ones divided by 3.		180 ÷ 3 = ?
			180 is 18 tens.
	Now make 6 tens divided by 3.		18 divided by 3 is 6.
		12 tens shared into 3 equal groups. 4 tens in each group.	18 tens divided by 3 is 6 tens.
		Tiene in each greap.	$18 \div 3 = 6$ $180 \div 3 = 60$
	What is the same? What is different?		
2-digit number divided by 1-digit number,	Children explore dividing 2-digit numbers by using place value equipment.	Children explore which partitions support particular divisions.	Children partition a number into 10s and 1s to divide where appropriate.
no remainders			(59)
		42	600
		40 2	60 8
	49 : 2 2		$60 \div 2 = 30$
	48 ÷ 2 = ?		$8 \div 2 = 4$ 30 + 4 = 34
			68 ÷ 2 = 34







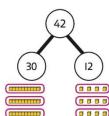


Then divide the 1s.





I need to partition 42 differently to divide by 3.



$$42 = 30 + 12$$

$$42 \div 3 = 14$$

Children partition flexibly to divide where appropriate.

$$42 \div 3 = ?$$

$$42 = 40 + 2$$

I need to partition 42 differently to divide by 3.

$$42 = 30 + 12$$

$$30 \div 3 = 10$$

$$12 \div 3 = 4$$

$$10 + 4 = 14$$

$$42 \div 3 = 14$$

2-digit number divided by 1-digit number, with remainders

Use place value equipment to understand the concept of remainder.

Make 29 from place value equipment. Share it into 2 equal groups.





There are two groups of 14 and 1 remainder.

Use place value equipment to understand the concept of remainder in division.

$$29 \div 2 = ?$$





$$29 \div 2 = 14$$
 remainder 1

Partition to divide, understanding the remainder in context.

67 children try to make 5 equal lines.

$$67 = 50 + 17$$

$$50 \div 5 = 10$$

$$17 \div 5 = 3$$
 remainder 2

$$67 \div 5 = 13$$
 remainder 2

There are 13 children in each line and 2 children left out.



		Year 4	
	Concrete	Pictorial	Abstract
Year 4 Addition			
Understanding numbers to 10,000	Use place value equipment to understand the place value of 4-digit numbers.	Represent numbers using place value counters once children understand the relationship between 1,000s and 100s. $2,000 + 500 + 40 + 2 = 2,542$	Understand partitioning of 4-digit numbers, including numbers with digits of 0.
	4 thousands equal 4,000. 1 thousand is 10 hundreds.		5,000 + 60 + 8 = 5,068 Understand and read 4-digit numbers on a number line.
Choosing mental methods	Use unitising and known facts to support mental calculations.	Use unitising and known facts to support mental calculations.	Use unitising and known facts to support mental calculations.
where appropriate	Make 1,405 from place value equipment. Add 2,000. Now add the 1,000s. 1 thousand + 2 thousands = 3 thousands $1,405 + 2,000 = 3,405$	I can add the 100s mentally. 200 + 300 = 500 So, 4,256 + 300 = 4,556	4,256 + 300 = ? $2 + 3 = 5$ $200 + 300 = 500$ $4,256 + 300 = 4,556$

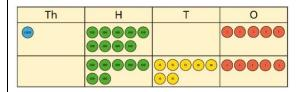


Column addition with exchange

Use place value equipment on a place value grid to organise thinking.

Ensure that children understand how the columns relate to place value and what to do if the numbers are not all 4-digit numbers.

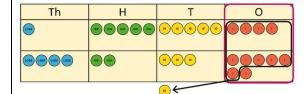
Use equipment.to show 1,905 + 775.

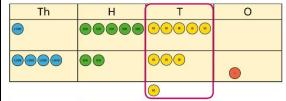


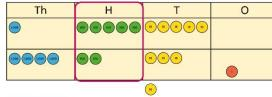
Why have only three columns been used for the second row? Why is the Thousands box empty?

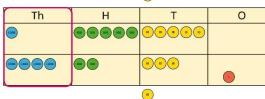
Which columns will total 10 or more?

Use place value equipment to model required exchanges.



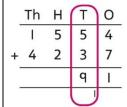


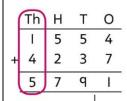




Include examples that exchange in more than one column.

Use a column method to add, including exchanges.





Include examples that exchange in more than one column.

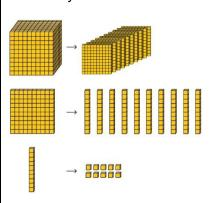


Representing additions and checking strategies		Bar models may be used to represent additions in problem contexts, and to justify mental methods where appropriate. $ \begin{array}{c ccccccccccccccccccccccccccccccccccc$	Use rounding and estimating on a number line to check the reasonableness of an addition. 10 1,000 2,000 3,000 4,000 5,000 6,000 7,000 8,000 9,000 10,000 912 + 6,149 = ? 11 used rounding to work out that the answer should be approximately 1,000 + 6,000 = 7,000.
Year 4 Subtraction		This is equivalent to 3,000 + 3,000.	
Choosing mental methods where appropriate	Use place value equipment to justify mental methods. What number will be left if we take away 300?	Use place value grids to support mental methods where appropriate. The Harmonian To O O O O O O O O O O O O O O O O O O	Use knowledge of place value and unitising to subtract mentally where appropriate. 3,501 - 2,000 3 thousands - 2 thousands = 1 thousand 3,501 - 2,000 = 1,501

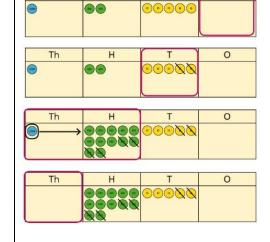




Understand why exchange of a 1,000 for 100s, a 100 for 10s, or a 10 for 1s may be necessary.



Represent place value equipment on a place value grid to subtract, including exchanges where needed.



Use column subtraction, with understanding of the place value of any exchange required.

Th	Н	Т	(0)
1	2	5	0
	4	2	0
		T)	0
	Th I	1 2	1 2 5

	Th	Н	(T)	0
2.	1	2	5	0
_		4	2	0
8			3	0


1	Th	Н	Т	0
١	X	12	5	0
+		4	2	0
l		8	3	0

	Th	Н	Т	0
	X	12	5	0
-		4	2	0
		8	3	0

Column subtraction with exchange across more than one column

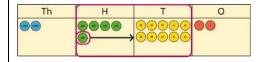
Understand why two exchanges may be necessary.

$$2,502 - 243 = ?$$



Make exchanges across more than one column where there is a zero as a place holder.

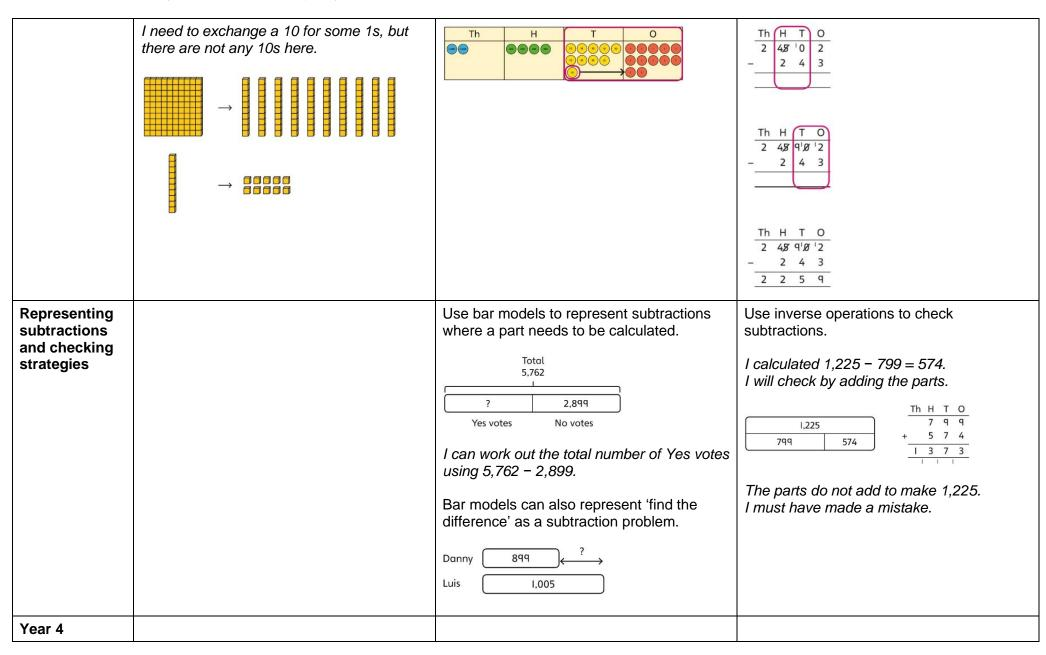
$$2,502 - 243 = ?$$



Make exchanges across more than one column where there is a zero as a place holder.

$$2,502 - 243 = ?$$








Multiplication			
Multiplying by multiples of 10 and 100	Use unitising and place value equipment to understand how to multiply by multiples of 1, 10 and 100.	Use unitising and place value equipment to understand how to multiply by multiples of 1, 10 and 100.	Use known facts and understanding of place value and commutativity to multiply mentally.
	3 groups of 4 ones is 12 ones. 3 groups of 4 tens is 12 tens. 3 groups of 4 hundreds is 12 hundreds.	$3 \times 4 = 12$ $3 \times 40 = 120$ $3 \times 400 = 1,200$	$4 \times 7 = 28$ $4 \times 70 = 280$ $40 \times 7 = 280$ $4 \times 700 = 2,800$ $400 \times 7 = 2,800$
Understanding times-tables up to 12 x 12	Understand the special cases of multiplying by 1 and 0. $5 \times 1 = 5$ $5 \times 0 = 0$	Represent the relationship between the $\times 9$ table and the $\times 10$ table. Represent the $\times 11$ table and $\times 12$ tables in relation to the $\times 10$ table. $2 \times 11 = 20 + 2$ $3 \times 11 = 30 + 3$ $4 \times 11 = 40 + 4$	Understand how times-tables relate to counting patterns. Understand links between the $\times 3$ table, $\times 6$ table and $\times 9$ table 5×6 is double 5×3 $\times 5$ table and $\times 6$ table I know that $7 \times 5 = 35$ so I know that $7 \times 6 = 35 + 7$. $\times 5$ table and $\times 7$ table $3 \times 7 = 3 \times 5 + 3 \times 2$ $3 \times 5 \times $
		4 × 12 = 40 + 8	$\times 9$ table and $\times 10$ table $6 \times 10 = 60$ $6 \times 9 = 60 - 6$



Understanding and using partitioning in multiplication

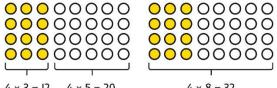
Make multiplications by partitioning.

 4×12 is 4 groups of 10 and 4 groups of 2.



$$4 \times 12 = 40 + 8$$

Understand how multiplication and partitioning are related through addition.





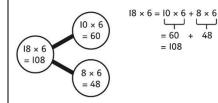


$$4 \times 8 = 32$$

Use partitioning to multiply 2-digit numbers by a single digit.

> = 60 + 48 = 108

$$18 \times 6 = ?$$




$$18 \times 6 = 10 \times 6 + 8 \times 6$$

= $60 + 48$
= 108

Column multiplication for 2- and 3-diait numbers multiplied by a single digit

Use place value equipment to make multiplications.

Make 4 x 136 using equipment.




I can work out how many 1s, 10s and 100s.

There are 4×6 ones... 24 ones There are 4 x 3 tens ... 12 tens There are 4 x 1 hundreds ... 4 hundreds

24 + 120 + 400 = 544

Use place value equipment alongside a column method for multiplication of up to 3-digit numbers by a single digit.



 $4 \times 8 = 32$

Use the formal column method for up to 3-digit numbers multiplied by a single digit.

Understand how the expanded column method is related to the formal column method and understand how any exchanges are related to place value at each stage of the calculation.



Multiplying
more than two
numbers

Represent situations by multiplying three numbers together.



Each sheet has 2 x 5 stickers. There are 3 sheets.

There are $5 \times 2 \times 3$ stickers in total.

$$5 \times 2 \times 3 = 30$$

$$10 \times 3 = 30$$

Understand that commutativity can be used to multiply in different orders.



$$2 \times 6 \times 10 = 120$$

 $12 \times 10 = 120$

$$10 \times 6 \times 2 = 120$$

 $60 \times 2 = 120$

Use knowledge of factors to simplify some multiplications.

$$24 \times 5 = 12 \times 2 \times 5$$

$$12 \times 10 = 120$$

So,
$$24 \times 5 = 120$$

Year 4 Division

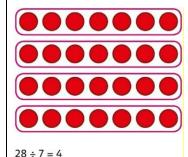
Understanding the relationship between multiplication and division, including times-tables

Use objects to explore families of multiplication and division facts.



 $4 \times 6 = 24$ 24 is 6 groups of 4. 24 is 4 groups of 6.

24 divided by 6 is 4. 24 divided by 4 is 6. Represent divisions using an array.



Understand families of related multiplication and division facts.

I know that $5 \times 7 = 35$

so I know all these facts:

$$5 \times 7 = 35$$


 $7 \times 5 = 35$
 $35 = 5 \times 7$
 $35 = 7 \times 5$
 $35 \div 5 = 7$
 $35 \div 7 = 5$
 $7 = 35 \div 5$

 $5 = 35 \div 7$



Dividing
multiples of 10
and 100 by a
single digit

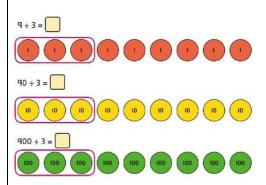
Use place value equipment to understand how to use unitising to divide.



8 ones divided into 2 equal groups 4 ones in each group

8 tens divided into 2 equal groups 4 tens in each group

8 hundreds divided into 2 equal groups 4 hundreds in each group Represent divisions using place value equipment.



$$9 \div 3 = 3$$

9 tens divided by 3 is 3 tens. 9 hundreds divided by 3 is 3 hundreds. Use known facts to divide 10s and 100s by a single digit.

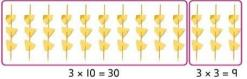
$$15 \div 3 = 5$$

$$150 \div 3 = 50$$

$$1500 \div 3 = 500$$

Dividing 2-digit and 3-digit numbers by a single digit by partitioning into 100s, 10s and 1s

Partition into 10s and 1s to divide where appropriate.



$$39 = 30 + 9$$

$$30 \div 3 = 10$$

$$9 \div 3 = 3$$

$$39 \div 3 = 13$$

Partition into 100s, 10s and 1s using Base 10 equipment to divide where appropriate.

$$39 \div 3 = ?$$





39 = 30 + 9

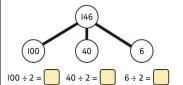
$$30 \div 3 = 10$$

 $9 \div 3 = 3$

$$39 \div 3 = 13$$

Partition into 100s, 10s and 1s using a partwhole model to divide where appropriate.

$$142 \div 2 = ?$$



$$100 \div 2 = 50$$

 $40 \div 2 = 20$
 $6 \div 2 = 3$

$$50 + 20 + 3 = 73$$

$$142 \div 2 = 73$$



Dividing 2-digit and 3-digit numbers by a single digit, using flexible partitioning

Use place value equipment to explore why different partitions are needed.

$$42 \div 3 = ?$$


I will split it into 30 and 12, so that I can divide by 3 more easily.



Represent how to partition flexibly where needed.

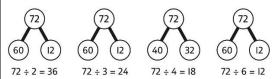
$$84 \div 7 = ?$$

I will partition into 70 and 14 because I am dividing by 7.

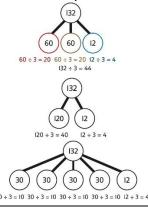


 $84 \div 7 = 12$

Make decisions about appropriate partitioning based on the division required.



Understand that different partitions can be used to complete the same division.

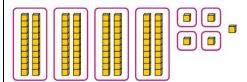


Understanding remainders


Use place value equipment to find remainders.

85 shared into 4 equal groups

There are 24, and 1 that cannot be shared.



Represent the remainder as the part that cannot be shared equally.



 $72 \div 5 = 14 \text{ remainder } 2$

Understand how partitioning can reveal remainders of divisions.



 $80 \div 4 = 20$ $12 \div 4 = 3$

 $95 \div 4 = 23 \text{ remainder } 3$